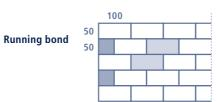




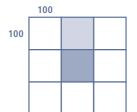
Purism, modern architecture CHARACTERISTICS

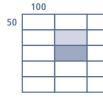
Sealed and homogeneous surface, create special effects by combining the tiles with elegant and colourful shiny gravels

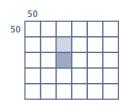
LAYING PATTERNS



Stack bond







WASASAND



Purist modernity

Streamlined design and spacious dimensions: WASA Artcast Sand is the perfect fit for modern architecture. The slightly roughened surface in a fair-faced concrete appearance impresses with its sealed and homogeneous properties. You can achieve a special effect with joints filled with elegant, colourful shiny gravel, available for both small and broad joints. Whether you use a fair-faced concrete appearance or a shot-blasted surface, WASA Artcast Sand always provides the anti-slip effect that you need.



AVAILABLE PARTS AND DIMENSIONS (CM/INCH)



Large Format Tiles 100 × 100 × 5,5 / 39,5 × 39,5 × 2 100 × 50 × 5,5 / 39,5 × 19,67 × 2 50 × 50 × 5,5 / 19,67 × 19,67 × 2



Steps 100 × 40 × 15 / 39,5 × 15,75 × 6



Concrete Cubes 40 × 40 × 45 / 15,75 × 15,75 × 17,75 80 × 40 × 45 / 31,5 × 15,75 × 17,75 60 × 60 × 45 / 23,63 × 23,63 × 17,75



Pool Coping with bullnose 100 × 40 × 5,5 / 39,5 × 15,75 × 2

Pool Coping Internal Corners 50 × 50 × 5,5 / 19,67 × 19,67 × 2

Pool Coping External Corners $50 \times 50 \times 5, 5 / 19,67 \times 19,67 \times 2$



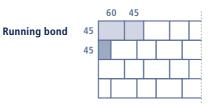
STONECAST

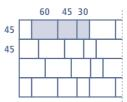
INSPIRATION

Natural stone, Ancient Greece and Italy **CHARACTERISTICS**

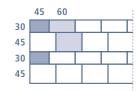
Fine natural stone character, intricate surface with straight edges, versatile laying pattern options

LAYING PATTERNS










WASATRAVERTINE




Classical Mediterranean

Warmth and tactility meet modern architecture: with its fine-grained, sophisticated surface and elegant natural stone character, WASA Stonecast Travertine is reminiscent of traditional buildings in the Mediterranean and transports this spirit into the present day. Our four tile shapes will meet every individual requirement, as their straight edges enable a multitude of laying patterns and make the product flexible to use.



AVAILABLE PARTS AND DIMENSIONS (CM / INCH)




Large Format Tiles $80 \times 80 \times 5,5$ / $31,5 \times 31,5 \times 2$



 $100 \times 40 \times 15 \text{ cm /}$ $39,5 \times 15,75 \times 6$



Garden Edging 50 × 25 × 6 cm / 19,67 × 9,88 × 2,33



Landscape Tiles 90 × 45 × 4,5 / 35,38 × 17,75 × 1,75 60 × 45 × 4,5 / 23,63 × 17,75 × 1,75 45 × 45 × 4,5 / 17,75 × 17,75 × 1,75 60 × 30 × 4,5 / 23,63 × 11,75 × 1,75



Pool Coping with bullnose 60 × 30 × 4,5 / 23,63 × 11,75 × 1,75

Pool Coping Internal Corners 60 × 60 × 4,5 / 23,63 × 23,63 × 1,75

Pool Coping External Corners 60 × 60 × 4,5 / 23,63 × 23,63 × 1,75

STONECAST

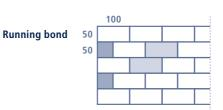
Ancient Egypt, post-modern architecture

INSPIRATION

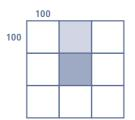
CHARACTERISTICS

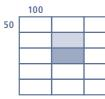
Sealed and homogeneous surface, create special effects by using combining the tiles with elegant and colourful shiny gravels

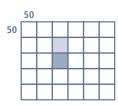
LAYING PATTERNS



Stack bond







WASAGRANITE



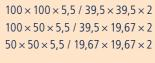
Elegant classic

An air of timelessness: Granite has always made an impression thanks to its varied colours, unique texture and glittering graining – a property that lends this plutonic rock its striking appearance. WASA Stonecast Granite embraces this charm on a large scale, staying true to nature and creating an eye-catching look for your terrace design. It can also be combined with the additional elements of our WASA Artcast Sand series.





Large Format Tiles $100 \times 100 \times 5,5 / 39,5 \times 39,5 \times 2$ $100 \times 50 \times 5,5 / 39,5 \times 19,67 \times 2$





 $100 \times 40 \times 15 / 39,5 \times 15,75 \times 6$





PRODUCT GROUP **STONECAST**

INSPIRATION Natural stone, classical and post-modern architecture

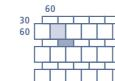
CHARACTERISTICS

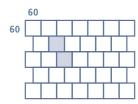
Clear contours, delicate structure, fits perfectly into a modern garden design, works in excellent harmony with wood, natural stone and gravel

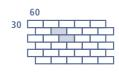
LAYING PATTERNS

Running bond










WASABASALT




In harmony with nature

The near-natural basalt appearance makes an impression with its reserved elegance: The delicate structure, the usually dark-grey colour and the clear contours of WASA Stonecast Basalt are particularly stunning in combination with materials such as wood, natural stone and gravel ideal for terraces, entrance areas or modern garden design. A fine patina created by weathering underscores the natural charm.



AVAILABLE PARTS AND DIMENSIONS (CM/INCH)



Landscape Tiles

 $60 \times 60 \times 4 / 23,63 \times 23,63 \times 1,5$ $60 \times 30 \times 4 / 23,63 \times 11,75 \times 1,5$

WALLING SYSTEM



Base blocks $60 \times 29 \times 12$ /

 $58 \times 29 \times 6$ /





 $29 \times 29 \times 6$ / $58 \times 29 \times 6$ /

PRODUCT GROUP

STONECAST

INSPIRATION

Traditional appearance of slate, classical architecture

CHARACTERISTICS
Elegant appearance,
natural cut slate appearance,
even edges


LAYING PATTERNS

Running bond





WASASLATE



Historically chic

The elegance and charm of entire eras: roughly-cut slate surfaces have adorned man-made structures for centuries. WASA Stonecast Slate encases artificial stone in an exterior with a natural slate appearance, and, thanks to its straight edges, is quick and easy to lay out evenly. WASA Stonecast Slate is perfectly suited for outdoor areas and is ideal for those with an eye for style.



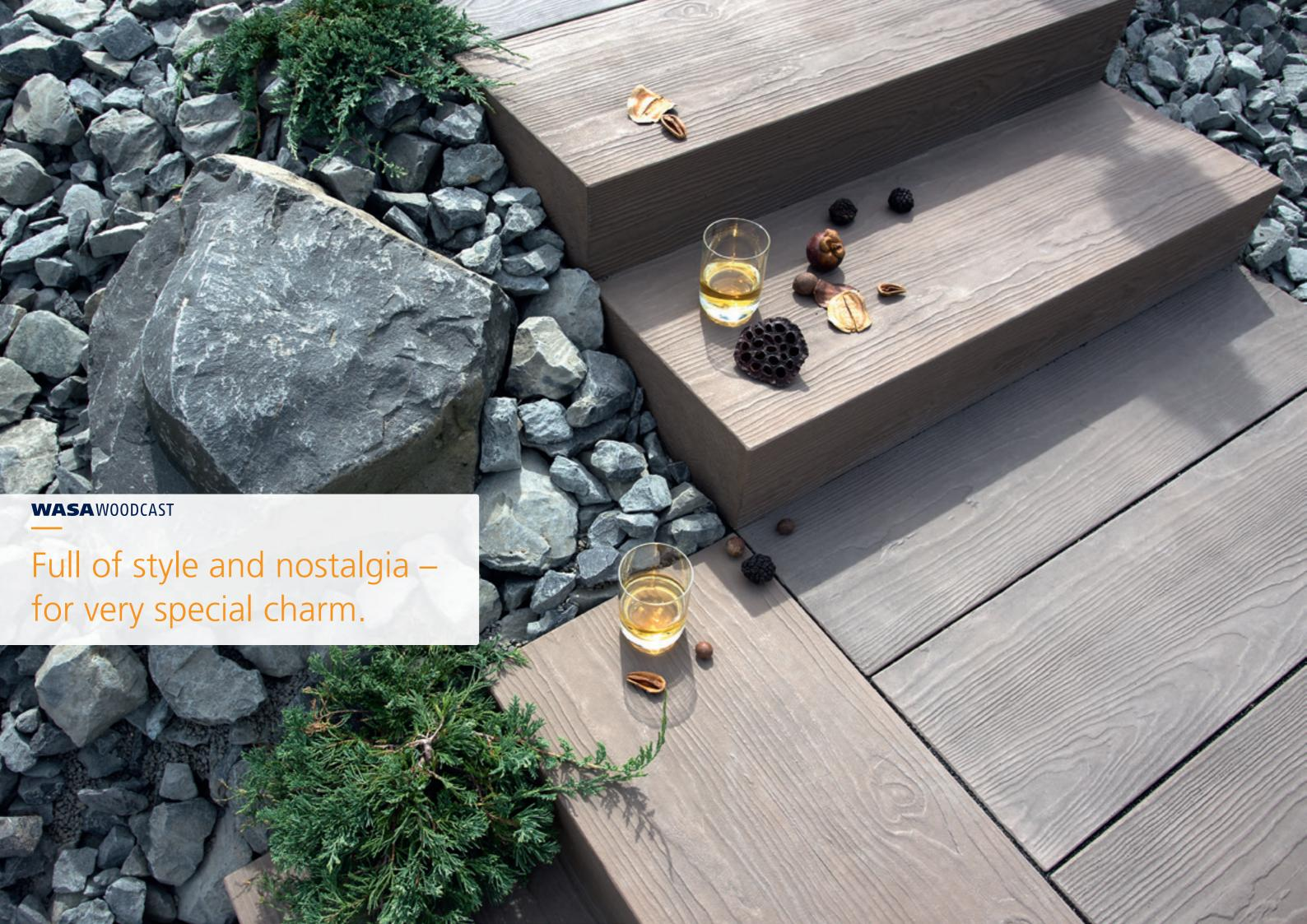
VAILABLE PARTS AND DIMENSIONS (CM/INCH)



Landscape Tiles 90×60×5,5 /

35,38 × 23,63 × 2 60 × 60 × 5,5 / 23,63 × 23,63 × 2

60 × 30 × 5,5 / 23,63 × 11,75 × 2



INSPIRATION

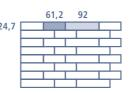
Wooden appearance,
the nostalgic charm of
old wooden ships

CHARACTERISTICS


Natural wooden appearance,
plank-shaped format,
easy to maintain and durable

LAYING PATTERNS

Running bond 24,7



WASATIMBER



Nostalgic charm

Elegant and sleek wooden appearance: while it could well be the deck on an old wooden ship, our WASA Woodcast Timber is also excellently suited for terraces. Its natural appearance reminds you of adventure and travel on the high seas, simply promoting feelings of content. In contrast to natural timber floorboards, the stylish surfaces impress with their simple maintenance requirements – without splinters or the constant need for painting or treatment.



AVAILABLE PARTS AND DIMENSIONS (CM/INCH)



Landscape Tiles 100 × 25 × 45 / 39,5 × 9,88 × 17,75 50 × 25 × 45 / 19,67 × 9,88 × 17,75



*

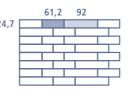
Steps 100 × 35 × 15 / 39,5 × 13,75 × 6 50 × 35 × 15 / 19,67 × 13,75 × 6

Wooden appearance, classic timber floorboards, country-house idyll **CHARACTERISTICS**

Faithful reproduction of natural settings, resistant, easy to maintain and durable

LAYING PATTERNS

Running bond 24,7



WASAOAK



Picturesque elegance

Idyllic, country style, wooden appearance: WASA Woodcast Oak is the realistic re-imagining of classic oak floorboards. The elegant surfaces enhance the appearance of terraces and are indiscernible from the look of actual wood while being easy to maintain and weather-resistant. People who love stylish natural materials will be able to enjoy them for years to come, as long-term weathering will simply bring out a natural look with a fine patina.



AVAILABLE PARTS AND DIMENSIONS (CM/INCH)



Landscape Tiles 92 × 24,7 × 3,5 / 36,25 × 9,75 × 1,4 61,2 × 24,7 × 3,5 / 24 × 9,75 × 1,4





Steps 100 × 35 × 15 / 39,5 × 13,75 × 6 90 × 35 × 15 / 35,4 × 13,75 × 6 45 × 35 × 15 / 17,75 × 13,75 × 6



Our references – for more flexibility and creativity.

A selection of successful customer projects that have been brought to life with WASA WETCAST shapes.
















©2019 WASA AG | Design: CAMAO

Copyrights:
AUSTRIA BETON WERK s.r.o.
Greystone Ambient & Style GmbH & Co. KG
KANN GmbH Baustoffwerke
WASA Compound GmbH & Co. KG (Photography: Nico Wallfarth)



See for yourself. We will provide tailored support during an on-site presentation and are always happy to answer your questions by phone at +49 36947 567-0 or email at wetcast@wasa-technologies.com.

Learn more now at wasa-technologies.com.





Meininger Straße 9 D-98617 Neubrunn Phone +49 36947 567-0 Fax +49 36947 567-21

Email: wetcast@wasa-technologies.com

